

How can I use this with my children?

If your child has been joining in with the phase 2 phonics lessons with Maddison and Felix, you can use this pack to assess their current phonetic ability in order to see their progress and discover where they may need further support.

How does this help my children's learning?

This pack can help you determine which letter sounds your child is able to recognise and which letter sounds they may need more support with. You will also be able to identify the skills they need to work on next linked to letter formation and segmenting and blending for reading.

Ideas for further learning:

If your child finds it difficult to recognise some phase 2 letters and the sounds that they make, you can continue to use our **Phase 2 Phonics** resources to further develop your child's phonic knowledge and understanding.



Check Your Child's Phase 2 Phonics Skills

Once your child has been exposed to all of the letter sounds in phase 2 and they have been practicing their blending and segmenting skills for reading and writing, you can then use this parent tick sheet to see where they are within their current learning.

You should expect a child to get very few ticks before starting phase 2 phonics. At the end of phase 2, children should be able to get almost all ticks, however all children are different and each child will progress at their own rate.

Use the flashcards within this pack with your child to see which letter sounds and words they are able to correctly identify and read. You can then use this sheet to record your findings. Using this sheet should help you to have a clearer idea of which sounds your child is most confident with and which sounds they could practice further.

Set 1		
S		
а		
t		
р		

Set 2		
i		
n		
m		
d		

Set 3		
g		
0		
С		
k		

Set 4		
ck		
е		
u		
r		

	Set 5	
h		
b		
f		
ff		
I		
II		
SS		





Blending Assesment		
Sounds	Tick if correct	Record exactly what was said if incorrect
s-a-t		
c-u-p		
h-e-n		
m-i-ss		
b-o-g		
d-o-ll		
r-a-g		
s-o-ck		

Segmenting Assesment		
Words	Tick if correct	Record exactly what was said if incorrect
bat		
huff		
pen		
moss		
cog		
dog		
till		
sack		

Tricky Words	
Words	Tick
the	
to	
I	
no	
go	
















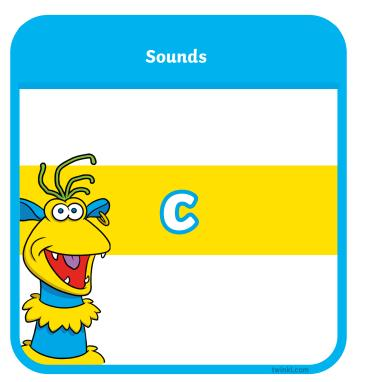











































































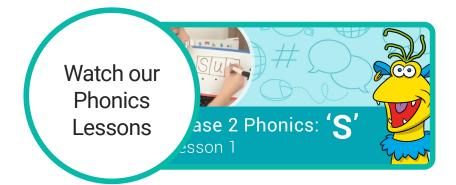









Want to help develop your child's phase 2 phonic knowledge further? Twinkl can help! Why not revisit one of the lessons on our Youtube channel Twinkl Kids TV to watch the episodes back that focus on the letter sounds your child needs a little more support in?



Our interactive go games are prefect for helping your child to continue to develop their phonics skills on a computer or tablet. Looking for a phonics activity or game for your child to engage in? Our phase 2 phonics area in our Parents Hub is full of ideas and resources designed to help your child make further progress.





If you need us, just get in touch - contact twinklcares@twinkl.co.uk visit twinkl.com/parents

