Home Learning for w/c 12th October 2020

This week we will be learning more about castles as well as different materials in science.

The focus in genius hour will be on antelopes!



Spellings will be emailed to you for the following week and you can practice these as well as writing the words in a sentence. Make sure that your sentence is punctuated correctly and as an extension can you make the sentence exciting by adding in an adjective.

I hope you have a good week of learning and if you are at home completing this work, take care and we look forward to seeing you back in school soon.

Maths

Some of the work is similar to last week as we ran out of time on Friday, if you are at home learning and have already done any of the day's work already please use this opportunity to practice your times tables or counting in 2's, 3's, 5's and 10's.

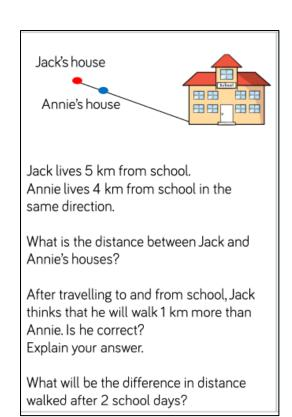
I have noticed that as a class we need to practice our number formation, it would be a great opportunity to do this. You could use a paint brush and water or even chalk so you can do this outside.

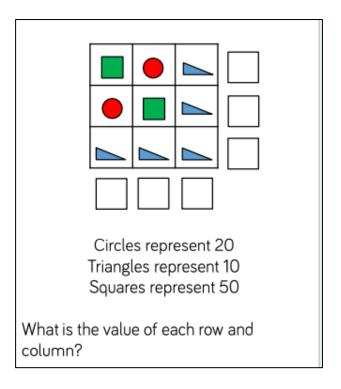
Any help with counting to 20 would be brilliant, ordering numbers and thinking about 1 more and 1 less. If you need any ideas how you could do this please just ask. You could write on lego bricks 1-20 and ask your child to order or put a label on toy cars, dinosaurs etc.



do

Number Bonds – These can be to 5 or 10 or 20 and continue to 100 in multiples of 10 and then to 100.







Use the place value charts and concrete materials to complete the calculations.

Tens	Ones	
	**	

2 3 + 4 0

Teddy has completed the missing number sentence.

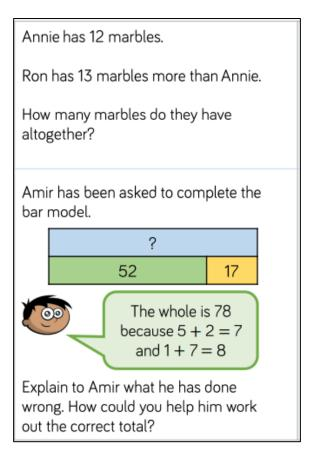
$$46 + 64 = 100$$

Is Teddy correct? Explain your answer.

Each row and column adds up to 100.

Complete the grid.

45	45	
	35	
15		65



Phonics

Phonics Play is still free if you log in with the username of march20 and password of home you can access lots of resources. A great one is the speed test where you can practice different sounds to then blend for reading. Please start at phase 3 and build to phase 5.

As a class we have also enjoyed playing picnic on Pluto or Buried treasure; where you blend words.

Reading

Please practice your reading at home and take the time to share stories. Can you ask questions about the characters, setting and predict what you think might happen at the end.

English

Monday	Tuesday	Wednesday	Thursday	Friday
We have	Today we are	Can you read the		
looked at	learning a very	exciting story	.Following on from	Practice your
adjectives	famous poem called	called 'The	the story 'The	spellings for the
and nouns.	'The King's	Sword in the	Sword in the Stone'	following week
Can you	Breakfast'. This is by	Stone' (The	if you had to create	and write these in
find out	an author called A.	Usborne Early	a challenge to find	a sentence.
what a verb	A. Milne. I wonder if	Readers do a	a new king what	
and an	you can find a	great version as	challenges would	Or
adverb is.	famous character	well as other	you set?	
Can you	created by this	stories about the		Can you write an
write 5	author. See if you	Knights of the	Climb the tower of	alternative ending
sentences	can research A .A	Round Table)	a castle	to the story The
about	.Milne.			Sword in the
something		Can you Imagine	Sleep in a royal bed	Stone?
you have	I would like you to	what the sword	and feel an object	
done over	read the poem and	in the stone	between the	
the last few	choose your	would have	mattresses, like a	
days using	favourite verse. Can	looked like – you	pea!	
a verb and	you write this out	could either		
an adverb?	using your best	make this using	Slay a dragon after	
	handwriting and	an empty box or	a heroic quest.	
E.g.	remembering those	you could draw		
My black	ascenders and	this and describe	Tame a dragon.	
and white	descenders?	it using noun		
cat;		phrases.	Rescue the	
Mittens,	Can you learn one of		princess from the	
slept lazily	the verses and	How do you	tower.	
by the fire.	perform this to your	think Kay would		
	family?	be feeling in the		
	The King's	story?		
	Breakfast	MADO MADO MADO MADO MADO MADO MADO MADO		
		THE SHOPD		
	A.A.Milne	IN THE STONE Reville Jason		
	Illustrations by E.H.Shepard A 60th anniversory selection of poems from "When We Were Very Young"			

<u>Science</u>

You are now experts in different materials and finding out if they are absorbent or waterproof and today we need to think about whether they can be recycles or not.

We are moving from that this week and instead focussing on materials that can be recycled. I know you have previously looked at plastic pollution in the ocean and today I would like you to find out the journey a plastic bottle takes when it is recycled. You can research this and then create a poster about the importance of re-using and re cycling. I look forward to seeing your posters and putting these up around the classroom, to help remind us.





Theme

This week we are thinking about how we would defend a castle. Imagine you live in a castle and it is being attacked. What do you think might be some of the methods / tactics used? Can you find out some information about the following things that were used?

- Arrows that were on fire
- Battering Ram
- Ladders
- Belfry
- Catapult / trebuchet
- o Mining
- Siege



At Warwick castle they have a huge trebuchet that was used to defend the castle. I wonder

if you can make your own and see who can fire marshmallows the furthest. You could make one out of lego or using lolly pop sticks if you have some at home.





Can you try cosmic yoga and choose a subject that interests you. You could also try having a go at Andy's Wild Workout or some meditation to help you feel relaxed. If you go out for a walk can you practice counting while you are out... how many birds, cars, houses in your village etc? Or see how many star jumps you can do or skips and then add these amounts together. The focus in PE has been on throwing and catching, if you have a tennis ball you could continue to do this using both your left and right hand. Can you throw the ball against a wall and catch this?

RE / PHSCE

Last week we listened to a song by Jack Hartman called 'See It, Say It, Sign it'. We were using it to help us with the letters of the alphabet and difference ways to pronounce a letter. I wonder if you can use this to learn how to sign your name?

In RE the learning this week is about harvest around the world and how different countries celebrate harvest time. Have a look at the attached power point to learn more. Can you then draw the foods on the map that you would find around the world?

Thinking about the work we did on the colour monster and all the emotions we might feel; you could have a family check in – what colour are you feeling and why?

